GREEN ECONOMIC SERIES

Powered By: Consumer Research Around Cannabis & Green Market Report

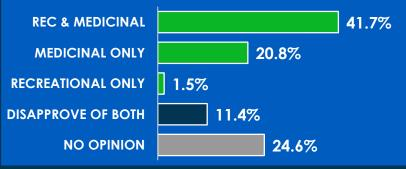
CANNABIS STATISTICS FROM THE NATION'S CAPITAL

Legal Cannabis Consumers in the Washington DC Greater Metropolitan Area are:

38% MORE LIKELY TO HA **MORE LIKELY TO HAVE A**

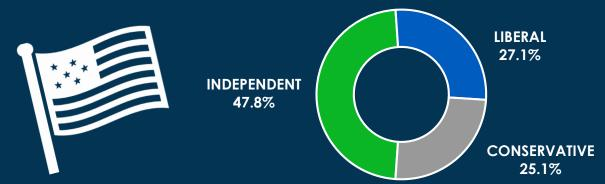
vs. the average adult in the DC market

Breakdown of Opinions: Government Employees in Washington DC Market **Approve of Marijuana Legalization**

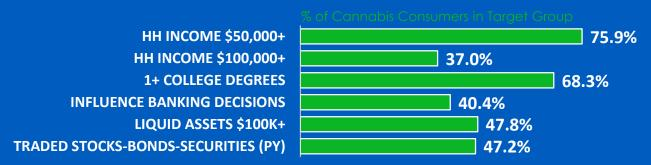


A survey of 1,368 adults in the Washington DC market, which includes portions of Virginia, Maryland, and West Virginia, showed that a majority of respondents that work for the government approve of cannabis legalization. 41.7% approve of recreational and medicinal use, with a combined 64.0% approving of legalization in one form or another. Only 11.4% disapprove of legalization. Nearly 1/4 or 24.6% had no opinion.

Political Views of Legal Cannabis Consumers in the Washington DC market:



Financial Profile of Legal Cannabis Consumers in the Washington DC market:



AVERAGE HH INCOME: \$87,820

AVERAGE AGE: 35 YEARS OLD **HOME OWNERSHIP:**

AVERAGE HOME VALUE:

70%

\$370,145